

ENERGY = EMPOWERMENT = EFFICIENCY

THE OFF-GRID OPPORTUNITY IN NIGERIA

Upscaling minigrids for least cost and timely access to electricity
Action Learning Event

Abuja, 4th - 8th December

THE OPPORTUNITY

Nigeria is the biggest and most attractive off-grid opportunity in Africa, and one of the best locations in the world for minigrids and solar home systems

- Nigeria has the largest economy in Sub-Saharan Africa (GDP of \$405 billion), has 180 million people, and a flourishing economy (CAGR of 15% since 2000).
- A significant amount of the economy is powered largely by small-scale generators (10–15 GW) and almost 50% of the population have limited or no access to the grid.
- As a result Nigerians and their businesses spend almost \$14 billion (₦ 5 trillion) annually on inefficient generation that is expensive (\$0.40/kWh or ₦140/kWh or more), of poor quality, noisy, and polluting.
- Developing off-grid alternatives to complement the grid creates a \$9.2B/year (₦3.2T/year) market opportunity for minigrids and solar home systems that will save \$4.4B/year (₦1.5T/year) for Nigerian homes and businesses.
- There is a large potential for scaling—installing 10,000 minigrids of 100 kW each can occur by 2023 and only meet 30% of anticipated demand.
- Getting off-grid solutions to scale and commercial viability in Nigeria will unlock an enormous market opportunity in Sub-Saharan Africa across 350 million people in countries with smaller demand and/or less-robust economies.
- The Rural Electrification Agency (REA), tasked with developing the Nigerian off-grid power market, has created the Off-Grid Electrification Strategy which is part of the Power Sector Recovery Programme (PSRP).

THE BUSINESS CASE

Evaluation of specific sites shows a strong minigrid business case for typical locations in Nigeria and indicates there are thousands of high potential sites

- Unlike many regions in Africa, Nigeria's economy and strong entrepreneurialism mean that millions of commercially-viable businesses are powered with expensive and/or unreliable power.
- Consequently, there are high densities of power use, large latent demand, and a strong willingness to switch to more effective alternatives.
- Recent efforts by REA have identified hundreds of high potential sites for investment and demonstrated potential for commercial viability.
 - Deep dive analyses in Ogun and Cross River states show numerous sites that are ready for large-, medium-, and small-scale minigrids, and a significant opportunity to meet more remedial needs with solar home systems.
 - For example, a medium-scale system (e.g., 200 kW) can make commercial returns while covering its cost of capital, creating a return on investment of 3 years—this is a situation not currently found elsewhere in Sub-Saharan Africa.
 - Many rural households spend more than \$6/month (\(\frac{\text{\text{\text{\text{\text{\text{\text{month}}}}}}{100/month}\) on kerosene or battery powered torches, making a compelling case for solar home systems.

The Nigerian minigrid investment brief is available on the REA website www.rea.gov.ng

PARTNERSHIPS

Nigeria has strong development partner support and has established the Rural Electrification Fund for off-grid development

- REA established the Rural Electrification Fund (REF) to support the Federal Government of Nigeria's (FGN) Rural Electrification Strategy and Implementation Plan (RESIP), in order to help finance rural electrification expansion in Nigeria.
 - The REF has a legal mandate to promote "fast and cost-effective expansion of electricity access in un-electrified rural areas evenly across the different geopolitical zones in Nigeria" through both off-grid and on-grid electrification solutions.
- There is strong support from The World Bank, which is working with the FGN to develop a five-year Nigeria Electrification Project (NEP), expected to be finalized by The World Bank in April 2018 and implemented by REA.
 - The World Bank's contribution for NEP is expected to be \$350 million, with \$150 million allocated to minigrids.
 - Minigrids developed under NEP are expected to serve 200,000 households and 50,000 local enterprises.
 - The project is nationwide in scope, with early activities expected in Niger, Plateau, Kaduna, Sokoto and River states.
 - The NEP will be implemented under a market-based approach—private firms are expected to develop minigrids, with subsidies from REA. It is expected that about 1,200 mini grids will be developed under the project.

ENABLING ENVIRONMENT

Government, donor partners, and the private sector are actively working together in Nigeria to create enabling conditions for successful minigrid development

- Nigeria is providing an enabling environment for off-grid market growth, including:
 - Developer protection through the NERC Minigrid Regulations.
 - An innovative and best practice site-selection process to de-risk projects has already identified over 200 promising sites.
 - The selection process has also screened for baseload demand (e.g., schools), population/energy density and productive use.
 - Partnering with World Bank to line up finance, streamline competitive tendering, and to provide technical assistance.
- The government and development partners are inviting the private sector to work with them to capture this opportunity, while saving Nigerians money and powering economic development to further expand the market.
- With an enabling environment, continued cost reductions, and targeted finance, the Nigerian minigrid market can scale rapidly to over 10,000 sites by 2023, powering 14% of the population with capacity up to 3,000 MW and creating an investment potential of nearly \$20 billion (₦7 trillion) and annual revenue opportunity exceeding \$3 billion (₦1 trillion).

NIGERIA IS PRIORITIZING OFF-GRID SOLUTIONS AS PART OF THE COUNTRY'S OVERALL POWER SECTOR RECOVERY PLAN

INTRODUCTION

- The Nigerian Rural Electrification Agency (REA) has developed the Off-Grid Electrification Strategy its primary objective is to increase electricity access to rural and underserved clusters.
- Part of this strategy is to fast track development initiatives toward achieving the overall objective of the FGN Economic and Recovery Growth Plan and the Power Sector Recovery Programme.

POWER SECTOR RECOVERY PROGRAMME

The Power Sector Recovery Programme (PSRP) is a series of policy actions, operational, governance and financial interventions to be implemented by the FGN over the next five years to restore the financial viability of Nigeria's power sector, improve transparency and service delivery, resolve consumer complaints, reduce losses and energy theft, and <u>RESET</u> the Nigerian electricity supply industry for future growth.

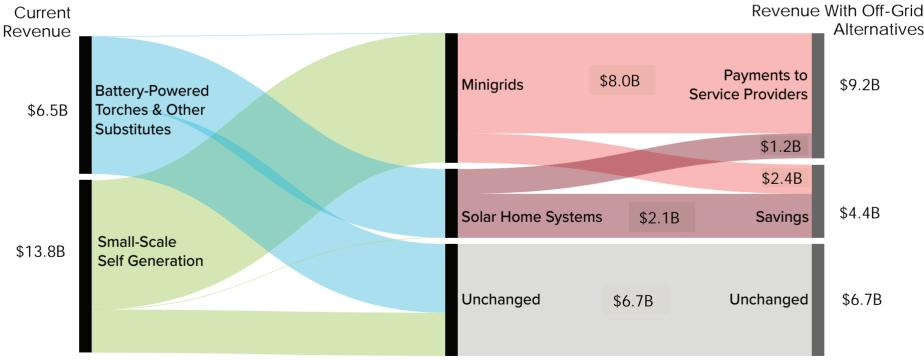
The FGN developed the PSRP in collaboration with the World Bank Group. Holistically, the objectives of the PSRP are to:

- i) Restore the sector's financial viability;
- ii) Improve power supply reliability to meet growing demand;
- iii) Strengthen the sector's institutional framework and increase transparency;
- iv) Implement clear policies that promote and encourage investor confidence in the sector; and
- v) Establish a contract-based electricity market.

THERE IS A \$9.2B/YR (\frac{1}{1}3.2T/YR) MARKET OPPORTUNITY TODAY FOR MINIGRIDS AND SOLAR HOME SYSTEMS THAT WILL SAVE NIGERIANS \$4.4B/YR (\frac{1}{1}.5T/YR)

- \$9.2 billion (\(\mathbf{4}\)3.2 trillion) annual market opportunity to supply off-grid and underserved customers with minigrids and solar home systems*
- With 8% economic growth through 2030 there is an additional \$670 billion (₩235 trillion) value proposition
- This estimate is based on current expenditures, but customers may pay more for superior service
- This shift would save Nigerians customers \$4.4B/yr over current energy costs

Today's off-grid and under-grid annual market size in Nigeria, by off-grid technology*

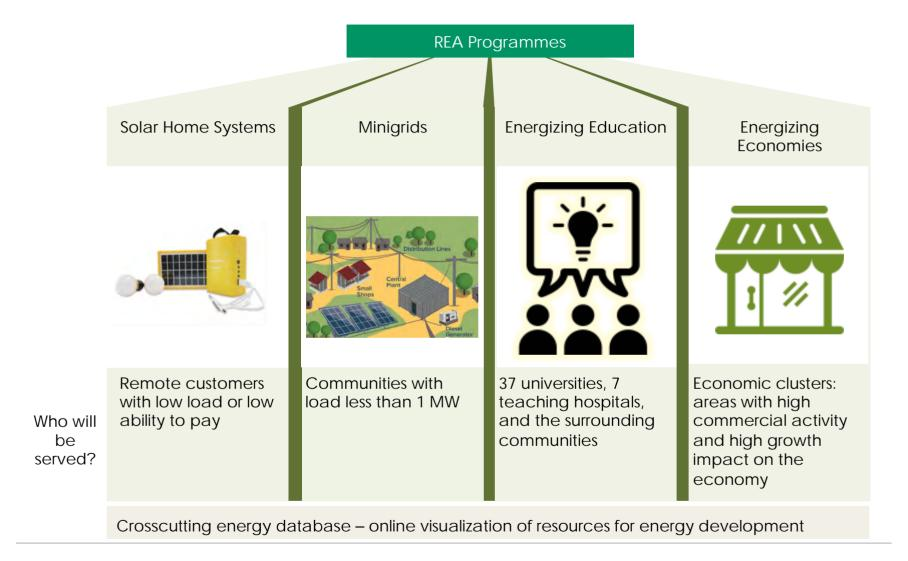


Source: RMI analysis

RURAL ELECTRIFICATION AGENCY

^{*} Assumes 50% adoption of solar home systems by torches and other substitutes, and 75% adoption of minigrids by small-scale self generation; conservatively does not assume growth in electricity use

TO DO THIS, REA WILL SUPPORT MULTIPLE MARKET SEGMENTS



THE \$2B/YR (\frac{\text{\tint{\text{\tint{\text{\text{\text{\text{\text{\text{\text{\text{\text{\text{\text{\text{\tint{\tint{\tint{\text{\text{\text{\text{\text{\text{\text{\tiliex{\text{\texi}\tinz{\text{\text{\text{\text{\text{\text{\text{\text{\text{\ti}}\tint{\text{\text{\texi}\tint{\text{\text{\text{\text{\ti}\ COMPELLING VALUE PROPOSITION FOR HOUSEHOLDS

An example village

Context

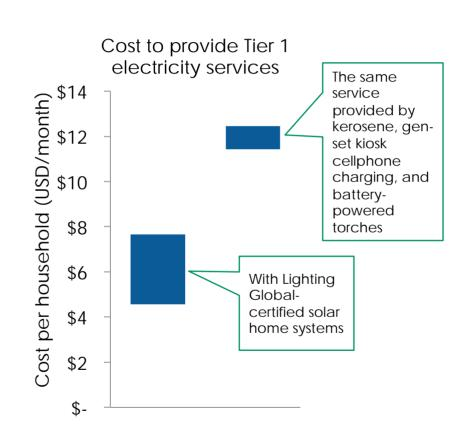
- 30 households
- 10 km away from nearest electrified town
- Low income, low energy consumption

Proposed Solution: solar home systems

- SE4ALL Tier 1 systems can provide service at \$4.50/mth (\frac{\text{\psi}}{1,600/mth}) per household with an initial payment of \$11 (#3,900)
- Tier 2 systems targeted at SMEs can provide service at \$13/mth (\dagger4,600/mth) per business with an initial payment of \$70 (#25k)

Customer Savings and Benefits

- Customers save 50% or \$4.50/mth per household compared with equivalent kerosene, batterypowered torch, and cellphone charging
- Even basic service can greatly expand hours of operation and productivity for SMEs



Assumptions: 225W/HH average Source: RMI interviews and analysis

THE NIGERIAN MINIGRID MARKET IS UNDERPINNED BY THE MOST APPEALING MINIGRID SITES IN AFRICA

	Small Off-Grid Obot Ekpene, Cross River	Medium Off-Grid Onyen-Okpon, Cross River	Medium Underserved Peri- urban Mokoloki, Ogun	Large Underserved Peri-urban Okun-Owa, Ogun
Peak Load	16 kW	200 kW	85 kW	1.8 MW
Current Cost, Diesel Generation*	\$0.75/kWh	\$0.52/kWh	\$0.39/kWh	\$0.25 (industrial)
Estimated Tariff Today (15% IRR)**	\$0.51/kWh	\$0.40/kWh	\$0.42/kWh	\$0.33/kWh
Customer Savings	\$0.24/kWh	\$0.12/kWh	\$0.03/kWh	\$0.08/kWh
IRR if Tariff Matches Current Cost	26%	22%	13%	6%
Capital Cost	\$130,000	\$1.1 M	\$600,000	\$9.7 M
Consumption per Day	200 kWh	2,500 kWh	1,300 kWh	27,000 kWh

These types of sites are fully commercially viable now with a 15% project IRR

These sites are very good relative to most minigrid sites (typically \$0.60+/kWh or (#210+/kWh) and provide superior service relative to self-generation

Source: RMI analysis

** Assumes 100% debt financed at 10% APR

^{*}Fuel price typically varies by region (200# -250# /L). Case studies reflect local field visit pricing

FOR EXAMPLE, POOR QUALITY ELECTRICITY COSTS AS MUCH AS \$0.52/kWh (\frac{1}{1}80/kWh) IN ONYEN-OKPON DESPITE LARGE PRODUCTIVE LOADS

Context

- 500 households, 7 km from electricity
- 100 kW existing self generation is not reliable, affordable power solutions are available

Consumer type	Load
300 households (3/5 of total)	60 kW
Commercial/productive-use	170 kW

Ability and Willingness to Pay

- Community leaders and residents have high willingness to pay
- Majority of residents currently pay \$0.43/kWh (\mathbf{1}50/kWh) for petrol generation or \$0.52/kWh (\mathbf{1}80/kWh) for diesel
- Unelectrified households spend ~\$6/mth (#2,100/mth) for kerosene, plus extra for rechargeable torches, candles, cell charging, etc.



Diesel must be purchased in small quantities to power cocoa processing facilities, but is costly, inefficient, loud, and polluting.



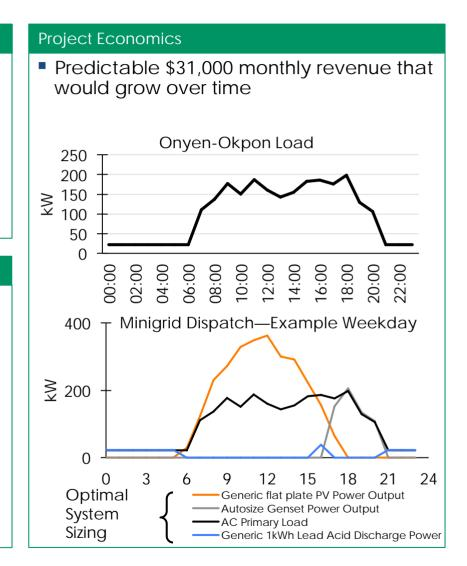
A \$1.1M) MINIGRID AT THIS SITE GENERATES A15% PROJECT IRR, SAVES \$110,000/YEAR AND PROVIDES BETTER SERVICE

Proposed Solution

- Levelized cost of electricity is \$0.40/kWh Minigrid with 470 kW solar, 668 kWh battery, and 220 kW diesel backup can meet overlapping load of residential and commercial loads
- 5 km low-voltage distribution system
- Upfront capital cost of \$1.1 million

Customer Savings and Benefits

- Customers save up to \$0.12/kWh (#42/kWh) compared with diesel self-generation, or \$0.03/kWh (#11/kWh) compared to petrol
- Customers save time and money usually spent on operations and maintenance
- Businesses significantly enhance productivity with 95%+ system uptime
- Commercial uses can scale up, with enhanced economic flows to the community coming from added value through additional cocoa processing



Source: RMI analysis

THE ENERGIZING EDUCATION PROGRAMME WILL PROVIDE 90+MW OF SUPPLY TO 37 UNIVERSITIES AND 7 TEACHING HOSPITALS

Phase 1 of the programme (29 MW) is funded and consists of 9 universities and 1 teaching hospital



THE ENERGIZING ECONOMIES PROGRAMME WILL TRANSFORM 4 LARGE MARKETS WITH >50,000 SHOPS PAYING >\$70K/DAY







Distribution lines within the Market



- Higher energy cost compared to renewable and other gas-fired solutions
- Noise pollution from heavy duty diesel generators and small generators
- Potential Health, Safety, and Environment (HSE) infringement resulting from ad hoc installations
- Old overhead distribution lines



One of the general generators used within the Market

ARIARIA MARKET IS ONE EXAMPLE OF THE MARKETS TARGETED FOR TRANSFORMATION





Context

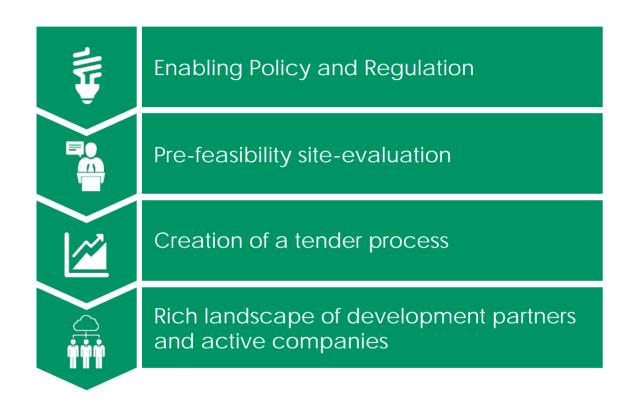
- 37,000 shops, 16,000 of which currently use electricity
- Currently spend \$21,000/day on electricity
- Currently underserved and qualified as eligible customers

Proposed Solution

- Phase 1: 5 MW of natural gas and diesel capacity
- Initial capital cost of \$12M
- 12,000 shops electrified with average load of 100– 200 W
- Independent Distribution Network
- Dense market area minimizes distribution costs, and smart meters allow for remote monitoring and control
- \$0.22/kWh solution is competitive with alternatives

The Private sector is responsible for funding, generation, distribution, metering and collections and the REA will manage and facilitate all interactions with the various state and federal level Ministries, Departments and Agencies

NIGERIA HAS LAID THE GROUNDWORK TO KICKSTART MINIGRID DEVELOPMENT AND WORK ON OTHER PROGRAMMES IS UNDERWAY



NIGERIA'S POLICY AND REGULATORY ENVIRONMENT SUPPORTS MINIGRID MARKET GROWTH



Nigerian regulation provides more guidance, preparation, and protection for minigrid development than policies in other markets

NERC Regulatory Framework for Minigrids

Setting Tariffs

- Tariff flexibility currently allowed
- Minigrids under 1 MW allowed to set cost-reflective tariffs

Grid Exit

- Minigrid interconnection with the grid included in regulatory framework
- Technical preparation for interconnection
- Financial preparation for interconnection

Licensing & Permitting

Accelerated licensing and permitting process for minigrids

Integrated Energy Planning

- Clear program for off-grid energy
- Clear priority to support isolated minigrids and their role in powering commercial loads

Source: Nigerian Electricity Regulatory Commission, Regulations for Mini-Grids, 2016.

REA IS CONDUCTING UNPRECEDENTED DETAILED MINIGRID PRE-FEASIBILITY EVALUATIONS TO REDUCE DEVELOPMENT RISK

REA site selection process provides clarity, reduces risk, and accelerates process for private minigrid development

First-cut prioritization with existing data has identified 200+ sites with at least 100kW demand



Detailed surveys completed: REA visited top 200 sites across 5 priority states (Nov. 2017)

REA teams prioritized sites by:

- Sufficient load/density
- Productive-use, daytime, and flexible loads
- Supportive local and state government
- Community engagement
- Solar resource and availability of gas
- Accessibility

REA surveys will provide developers with a better idea of site viability

REA teams are gathering detailed data at these sites and using that data to improve site-selection

REA survey data includes:

- Number of households, shops, productive loads, and other institutions
- Appliances, productive loads, time of use
- Estimated load profile
- Existing self generation (size and number of units)
- Fuel price and availability
- Cellular service (providers and reliability)
- Current income and willingness to pay
- GIS data for villages and potential customers

10,000

Potential sites identified

500

Sites visited on the ground

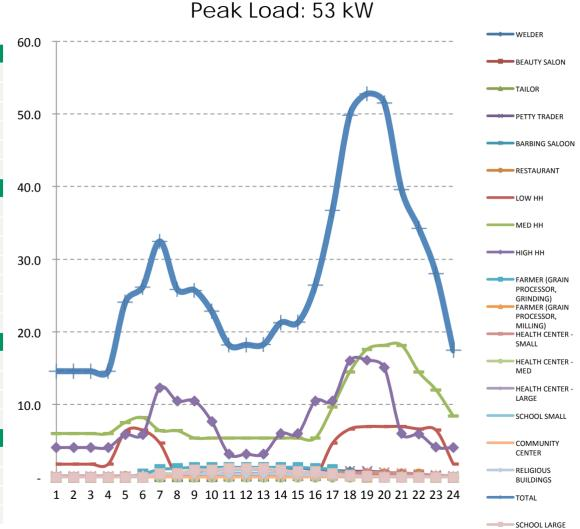
100+

Sites prioritized for initial development

REA SURVEYS OF 200 SITES IN 5 STATES PROVIDE QUANTITATIVE EVIDENCE FOR MINIGRID OPPORTUNITY - SAMPLE SITE: GIERE, SOKOTO

Total Households: 376

Household Penetration ra	te:	75%
	Count	Avg. kWh/day
Household distribution		
Small HH - Hut	225	0.3
Med HH - Bungalow	113	1.9
High HH - Modern House	38	4.8
Public		
Health Center - Small	1	10
Health Center - Med	0	60
Health Center - Large	0	150
School small	3	3
School large	0	10
Community center	0	3
Religious buildings	2	3
Commercial		
Beauty salon	1	3
Tailor	1	3
Petty trader	3	3
Barbing saloon	1	3
Productive		
Welder	1	12
Restaurant	1	6
Farmer (grinding)	3	7
Farmer (milling)	1	7



REA SURVEYS OF 200 SITES IN 5 STATES PROVIDE QUANTITATIVE EVIDENCE FOR MINIGRID OPPORTUNITY-SAMPLE SITE: GIERE, SOKOTO

Capital cost:						
	No diesel constraint		Diesel limited to 50%		Diesel limited to 20%	
	Size	Capital (USD \$)	Size	Capital (USD \$)	Size	Capital (USD \$)
Solar PV + installation	82.25 kW	57,575	145 kW	101,500	225 kW	157,500
Battery + installation	-	-	832 kWh	180,900	1420 kWh	308,700
Diesel Generator	60 kW	21,877	60 kW	21,877	5 kW	5,760
Inverter	62 kW	13,132	62 kW	13,132	60 kW	12,558
MPPT Charge controller	-	-		15,338		23,800
Network + distribution	6.15 km	77,415	6.15 km	77,415	6.15 km	77,415

Network Design:

retire in Beergin		
Name	Length (km)	Capital (USD \$)
Weasel	5.19	62,290
Ferret	0.30	3,854
Rabbit	0.40	5,655
Dog	0.17	3,465
Dingo	0.06	1,371
Panther	0.03	780

Generation System: USD 170,000 (min)

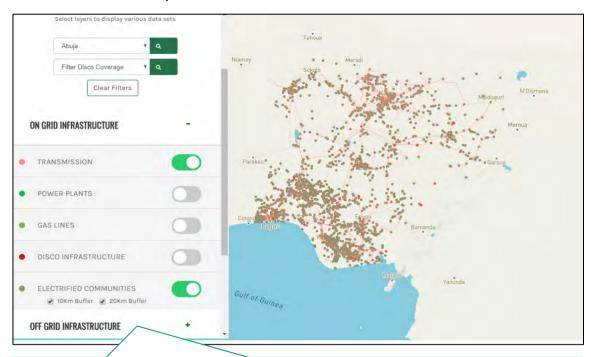
Distribution System: USD 77, 415

Estimate Capex: \$247,415



REA'S INTERACTIVE ENERGY DATABASE PROVIDES DEVELOPERS WITH A TOOL AND DATA FOR SITE ASSESSMENTS

REA's unique tool allows developers and investors to quickly identify promising sites for development



The availability of digital geospatial data on transmission infrastructure allows easy identification of on- and off-grid communities

- The tool will continue to be refined, and will incorporate load data from REA surveys
- REA will expand the tool for other applications (e.g., Energizing Economies, Solar Home Systems)

Features

On Grid Infrastructure

- Transmission
- Power Plants
- Distribution Infrastructure
- Electrified Communities

Off Grid Infrastructure

- Potential Mini Grid Communities
 - 10 km or 20 km from the grid
- Potential SHS Communities
 - 10 km or 20 km from the grid

Community Details

Population, Load Profiles

Resources

- Mines
- Solar Irradiance
- Roads

Amenities

- Schools
- Water Points

Sources: REA Off Grid Electrification Strategy, 2017 REA website

REA IS WORKING WITH THE WORLD BANK TO SETUP A MINIGRID TENDER PROCESS THAT WILL STREAMLINE DEVELOPMENT

Standardized requirements to drive scale and reduce equipment cost

REA and World Bank work to de-risk projects upfront before bidding Donor partners provide guidance to companies and technical assistance to government to support success

Phase 1

Site selection identified through REA surveys

Tender process design

Phase 2

Tender for 1st round projects

2nd round process and projects

Phase 3

1st round projects awarded and constructed

Tender for 2nd round projects

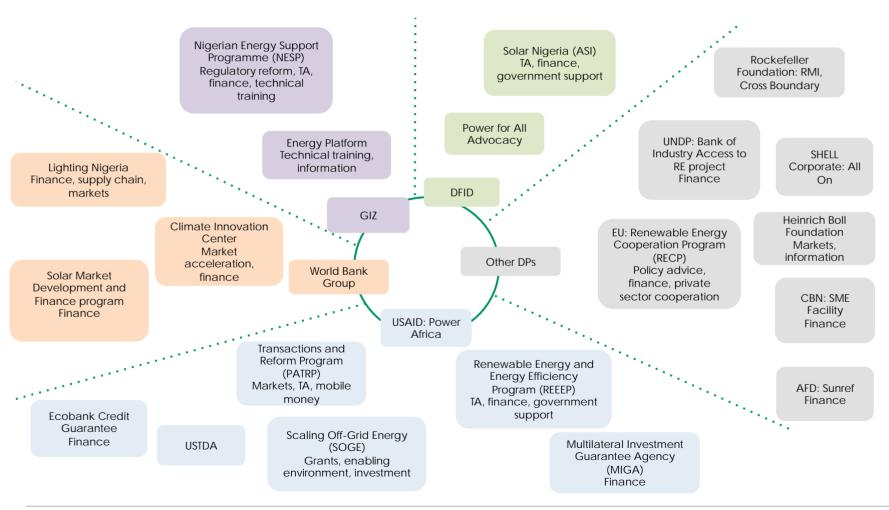
Mini-grid proposals by active private developers and/or performance-based grants for minigrid sub-projects

REA and World Bank coordinate access to finance, capital expenditure support, and credit enhancement to developers and investors

As developers and REA bring minigrid market to scale, minigrids follow cost-reduction roadmap to further accelerate growth

REA IS COORDINATING DEVELOPMENT PARTNERS TO SUPPORT, FUND, AND ACCELERATE THE OFF-GRID MARKET IN NIGERIA

Example development partners in energy space



Source: RMI donor partner interviews

NEXT STEPS

International & Domestic Developers

- Develop standard, replicable minigrid systems and business models
- Pursue high-potential sites for initial development to refine economics, load growth approaches, and customer acquisition strategies
- Develop projects together with REA, then own and operate
- Create robust supply chains
- Iterate rapidly for second generation models to get to scale by 2020
- Build relationships between Nigerian and international companies

Investors

- Next stage market development leveraging REA pre-feasibility work
- Pathways to concessional financing
- Pursue pathways to address FOREX challenges
- Support collaboration by convening developer working groups (e.g., to unlock hardware cost reductions)

Power Companies & Financial Service Providers

- Explore synergies with minigrid companies to further expand market
- Engage with minigrid developers early

Donor partners can support and accelerate the nascent off-grid market

- Immediate and flexible funding for enabling REA activities like data collection and community engagement
- Concessional financing including FOREX hedging
- Grant funding for pilot projects
- Technical assistance and capacity building for regulators and government

COLLABORATIONS







ENERGY = EMPOWERMENT = EFFICIENCY

This independent assessment of the Nigeria minigrid market is a result of a partnership between Rural Electrification Agency (REA), The World Bank (Energy Team), and Rocky Mountain Institute (RMI)



ENERGY = EMPOWERMENT = EFFICIENCY

THANK YOU FOR LISTENING

For further information please contact:

Damilola Ogunbiyi Lolade Abiola Managing Director & CEO | Head of Renewables RURAL ELECTRIFICATION AGENCY RURAL ELECTRIFICATION AGENCY damilola.ogunbiyi@rea.gov.ng

lolade.abiola@rea.gov.ng

www.rea.gov.ng